EUROPEAN EXCHANGE REPORT



FESE ECONOMICS AND STATISTICS COMMITTEE



ABOUT FESE	1
INTRODUCTION	2
FULL MEMBERS	3
ATHENS STOCK EXCHANGE	4
BME	5
BÖRSE STUTTGART	6
BUCHAREST STOCK EXCHANGE	7
BUDAPEST STOCK EXCHANGE	8
BULGARIAN STOCK EXCHANGE	9
CYPRUS STOCK EXCHANGE	10
DEUTSCHE BÖRSE	11
EURONEXT	12
ICE FUTURES EUROPE	13
LUXEMBOURG STOCK EXCHANGE	14
MALTA STOCK EXCHANGE	
NASDAQ NORDIC LTD	16
PRAGUE STOCK EXCHANGE	17
SIX SWISS EXCHANGE	18
VIENNA STOCK EXCHANGE	19
WARSAW STOCK EXCHANGE	20
ZAGREB STOCK EXCHANGE	21
AFFILIATE MEMBER	22
TEL AVIV STOCK EXCHANGE	23
NOTES ON METHODOLOGY	24





ABOUT FESE



The Federation of European Securities Exchanges (FESE) represents 35 exchanges in equities, bonds, derivatives, and commodities through 16 full members from 30 countries, as well as one affiliate member.

At the end of 2021, FESE members had 9,917 companies listed on their markets, of which 17% are foreign companies contributing towards European integration and providing broad and liquid access to Europe's capital markets. Many of our members also organise specialised markets that allow small and medium sized companies across Europe to access capital markets; 1,446 companies were listed in these specialised markets/segments in equity, increasing choice for investors and issuers. Through their Regulated Market (RM) and Multilateral Trading Facility (MTF) operations, FESE members are keen to support the European Commission's objective of creating a Capital Markets Union.



INTRODUCTION

The **European Exchange Report (EER)** is the only direct source of integrated information on Europe's exchange industry. The report includes a one-page statement on each FESE member and outlines:

- 1. **Company information** Contact details, sectors, number of employees, and other company information.
- 2. **Trading figures** Comparable trading statistics in line with the FESE Statistics methodology.
- 3. Financial figures Detailed information on revenues, costs, and net income including their breakdown, allowing for easy and transparent comparison of key financial data.

In line with previous years, the EER was compiled based on information gathered by the FESE Economics and Statistics Committee in cooperation with the finance and data teams of every member. The FESE President and Secretariat would like to thank all contributors to this important study and in particular the members of the FESE Economics and Statistics Committee.



FULL MEMBERS

ATHENS STOCK EXCHANGE

	10 Athinon Ave, Athens 104 42	Listing venue	For profit
	10 Athinon Ave, Athens 104 42	Listing venue	
Phone +		Listing venue	Athens Stock Exchange
	30 210 3366 800		
Fax +	30 210 3366 607	Sectors	Equity markets
Email N	IMDIAD-ALL@athexgroup.gr		Derivatives markets
Website w	vww.athexgroup.gr		Fixed income markets
			CCPs
Year established 18	876		CSDs
Year of current legal status 20	.000		IT infrastructure and software
-			Other
Country of incorporation G	Greece		
Country of markets managed G	Greece	Number of employees	228

	EQUITY		SECURITISED	DERIVATIVES	ET	ſFs	UC	ITS
Electronic	Off-Electronic	Reporting	Electronic	Off-Electronic	Electronic	Off-Electronic	Electronic	Off-Electronic
Order Book	Order Book	Transactions	Order Book	Order Book	Order Book	Order Book	Order Book	Order Book
15,031	2,453	13,323	C	0	4	0	2	0
7,613,667	1,989	40,964	C	0	551	0	2,219	0
	52,311			-		-	1	2
	160			0		1		1
FIXED I	NCOME					DERIVA	TIVES	
Electropic	Off-Electropic				Stock/Index	Road Options	Commodity	Foreign
	-				Options and			Exchange
Order book	Urder Book				Futures	and Futures	Derivatives	Derivatives
237	32		Notional turnov	er (EUR m)	3,496	11	11	//
21,609	39		Contracts trade	d	11,868,959	11	11	11
/	F							
	Order Book 15,031 7,613,667 FIXED I Electronic Order Book 237 21,609	Electronic Order Book 15,031 7,613,667 2,453 7,613,667 52,311 160 FIXED INCOME Electronic Order Book 237 21,609 39	Electronic Off-Electronic Reporting Order Book Order Book Transactions 15,031 2,453 13,323 7,613,667 1,989 40,964 52,311 160 FIXED INCOME Electronic Off-Electronic Order Book Off-Electronic Order Book 237 32 21,609 39	Electronic Order Book Off-Electronic Order Book Reporting Transactions Electronic Order Book 15,031 2,453 13,323 0 7,613,667 1,989 40,964 0 52,311 160 0 0 FIXED INCOME Electronic Order Book Off-Electronic Order Book Notional turnov Contracts trade	Electronic Order Book Off-Electronic Order Book Reporting Transactions Electronic Order Book Off-Electronic Order Book 15,031 2,453 13,323 0 0 0 7,613,667 1,989 40,964 0 0 0 52,311 - - - - - 160 0 0 0 0 0 FIXED INCOME Off-Electronic Order Book Off-Electronic Order Book Notional turnover (EUR m) Contracts traded	Electronic Order Book Off-Electronic Transactions Electronic Order Book Off-Electronic Order Book Electronic Order Book Off-Electronic Order Book Electronic Order Book Off-Electronic Order Book Electronic Order Book Off-Electronic Order Book Electronic Order Book Off-Electronic Off-Electronic Electronic Off-Electronic Off-Electronic Off-Electronic Stock/Index Options and Futures 237 32 Notional turnover (EUR m) 3,496 11,868,959	Electronic Order Book Off-Electronic Order Book Off-Electronic Offer Book Off-Electronic Offer Book Off-Electronic Offer Book Offer Book DERIV/A 2160 39 Notional turnover (EUR m) 3,496 /// 11,868,959 //	Electronic Order Book Off-Electronic Order Book Reporting Transactions Electronic Order Book Off-Electronic Order Book Off-Electronic Off-Electronic Off-Electronic Order Book Off-Electronic Order Book Off-Electronic Off-Electronic Off-Electronic Order Book Off-Electron

FINANCIAL FIGURES 2021



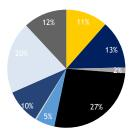




REVENUES BREAKDOWN

Main financial results (EUR m)

36.1 23.0 13.1 8.6 8.2

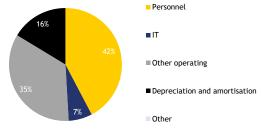


Listing (admissions and ongoing)

- Cash trading
- Derivatives trading
- ■Clearing
- Settlement
- Custody and banking
- Information products
- IT services

■ Other

COSTS BREAKDOWN



Revenues Revenues Costs EBITDA EBIT Net income





BME

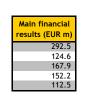
Name	вме	Туре	Joint-stock company For profit
Address	Plaza de la Lealtad, 1. Madrid - 28014	Listing venue	Not listed
Phone	91 5891120 / 1006	2	
Fax		Sectors	Equity markets
Email	estudios@grupobme.es		Derivatives markets
Website	www.bolsasymercados.es		Fixed income markets
			CCPs
Year established	1831		CSDs
Year of current legal status	2003		IT infrastructure and software
			Other
Country of incorporation	Spain		
Country of markets managed	Spain	Number of employees	809

TRADING FIGURES 2021

	EQUITY		EQUITY SECURITISED DERIVATIVES		DERIVATIVES	ET	Fs	UCITS	
	Electronic Order Book	Off-Electronic Order Book	Reporting Transactions	Electronic Order Book	Off-Electronic Order Book	Electronic Order Book	Off-Electronic Order Book	Electronic Order Book	Off-Electronic Order Book
Turnover (EUR m)	356,233	17,742	0	22	0	1,556	0	11	11
Trades	44,890,728	82,190	0	275	0	0	0	11	11
Market capitalisation (EUR m)		684,899			-		-	29,	109
Listings		2,585		3,9	903		5	2,2	283

Turnover (EUR m)	
Trades	
Listings	

Revenues Costs EBITDA EBIT Net income



Electronic

Order Book

240,318

37,200

2.866

Off-Electronic

Order Book

4,424,522

282,115

FINANCIAL FIGURES 2021

Contracts traded

Notional turnover (EUR m)



Bond Options

and Futures

11

Commodity

Derivatives

11

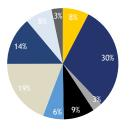
Stock/Index

Options and

. <u>Futures</u> 493,907

33,148,667

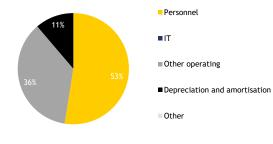
REVENUES BREAKDOWN



Listing (admissions and ongoing)

- Cash trading
- Derivatives trading
- Clearing
- Settlement
- Custody and banking
- Information productsIT services
- Other





Footnotes:

Financial figures are in compliance with IFRS.

*In 2021 the information presented reflect third party income based on the new business unit organisation of the Group.




Foreign

Exchange Derivatives 277

28,184

BÖRSE STUTTGART



TRADING FIGURES 2021

		EQUITY		SECURITISED	DERIVATIVES	ET	TFs	UC	ITS
	Electronic	Off-Electronic	Reporting	Electronic	Off-Electronic	Electronic	Off-Electronic	Electronic	Off-Electronic
	Order Book	Order Book	Transactions	Order Book	Order Book	Order Book	Order Book	Order Book	Order Book
Turnover (EUR m)	32,073	11	//	50,794	0	23,005	0	2,490	0
Trades	5,826,161	11	11	8,782,157	0	760,431	0	131,530	0
Market capitalisation (EUR m)		11			-		-	n	/a
Listings		11		1,61	8,892	4,	062	3,	100
	FIXED I	NCOME					DERIV	ATIVES	
	Electronic	Off-Electronic				Stock/Index	Bond Options	Commodity	Foreign
	Order Book	Order Book				Options and	and Futures	Derivatives	Exchange
	Order book	Urder Book				Futures	and Futures	Derivatives	Derivatives
Turnover (EUR m)	9,001	0		Notional turnov	er (EUR m)	//	· //	//	11
Trades	147,716	0		Contracts trade	d	11	11	//	11
Listings	30,	121							

FINANCIAL FIGURES 2021

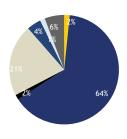




MAIN FINANCIAL RESULTS

■Revenues ■Costs ■EBITDA

REVENUES BREAKDOWN



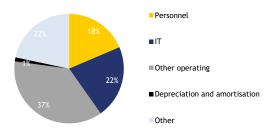
Listing (admissions and ongoing)

- Cash trading
- Derivatives trading
- ■Clearing
- Settlement
- Custody and banking
- Information products

■ Other

IT services

COSTS BREAKDOWN



Footnotes:

Financial figures are in compliance with German HGB.

In the financial year 2021, in accordance with the demerger agreement, the digital division of the Stuttgart Stock Exchange Group, consisting of Boerse Stuttgart Digital Exchange GmbH and Boerse Stuttgart Digital Ventures GmbH with its subsidiaries Sowa Labs GmbH and blocknox GmbH, was transferred from Boerse Stuttgart GmbH to Boerse Stuttgart Digital Holding and is now no longer part of the Boerse-Stuttgart GmbH Group.



BUCHAREST STOCK EXCHANGE

Name	Bucharest Stock Exchange	Туре	Joint-stock company For profit
Address	34 - 36 Carol I Boulevard 020922, 14th Floor, Bucharest, sector 2	Listing venue	Bucharest Stock Exchange
Phone	0040 21 3079500		
Fax	0040 21 307 95 19	Sectors	Equity markets
Email	foreignaffairs@bvb.ro		
Website	www.bvb.ro		Fixed income markets
			CCPs
Year established	1995		CSDs
Year of current legal status	2005		
-			Other
Country of incorporation	Romania		
Country of markets managed	Romania	Number of employees	105

TRADING FIGURES 2021

		EQUITY		SECURITISED	DERIVATIVES	E	ſFs	UC	ITS
	Electronic	Off-Electronic	Reporting	Electronic	Off-Electronic	Electronic	Off-Electronic	Electronic	Off-Electronic
	Order Book	Order Book	Transactions	Order Book	Order Book	Order Book	Order Book	Order Book	Order Book
Turnover (EUR m)	1,873	183	448	177	0	8	0	1	0
Trades	992,607	181	2,323	107,295	0	19,337	0	480	0
Market capitalisation (EUR m)		28,514			-		-		9
Listings		82		1	98		1		2
	FIXED I	NCOME					DERIVA	ATIVES	
						Stock/Index			Foreign
	Electronic	Off-Electronic				Stock/Index Options and	Bond Options	Commodity	Foreign Exchange
						-			•
Turnover (EUR m)	Electronic	Off-Electronic Order Book		Notional turnov		Options and	Bond Options	Commodity	Exchange
Trades	Electronic Order Book	Off-Electronic Order Book 0		Notional turnov Contracts trade		Options and	Bond Options	Commodity Derivatives	Exchange Derivatives
	Electronic Order Book 183	Off-Electronic Order Book 0				Options and	Bond Options	Commodity Derivatives	Exchange Derivatives

FINANCIAL FIGURES 2021

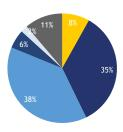
Revenues Costs EBITDA EBIT Net income



MAIN FINANCIAL RESULTS



REVENUES BREAKDOWN

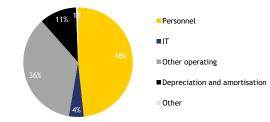


Listing (admissions and ongoing)

- ■Cash trading
- Derivatives trading
- ■Clearing
- Settlement
- Custody and banking
- Information products

IT services
■Other

COSTS BREAKDOWN



Footnotes:



BUDAPEST STOCK EXCHANGE

Name	Budapest Stock Exchange	Туре	Joint-stock company For profit							
Address Phone	Krisztina körút 55., Budapest, 1013 Hungary +36 20 429 6702	Listing venue	Not listed							
Fax Email Website	+36 1429 6800 info@bse.hu www.bse.hu	Sectors	Equity markets Derivatives markets Fixed income markets							
Year established Year of current legal status	1990 2002		CCPs CSDs IT infrastructure and software							
Country of incorporation Country of markets managed	Hungary Hungary	Number of employees	61							
	TRADING FIGURES 2021									

		EQUITY		SECURITISED	DERIVATIVES	E	TFs	UC	ITS
	Electronic	Off-Electronic	Reporting	Electronic	Off-Electronic	Electronic	Off-Electronic	Electronic	Off-Electronic
	Order Book	Order Book	Transactions	Order Book	Order Book	Order Book	Order Book	Order Book	Order Book
Turnover (EUR m)	7,817	1,272	2,014	271	//	2	0	6	0
Trades	1,668,567	15	1,290	194,046	11	1,224	0	2,806	0
Market capitalisation (EUR m)		27,798					-	11	81
Listings		50		24	42		1	2	4
	FIXED II	NCOME					DERIV	TIVES	
						Stock/Index			Foreign
	Electronic	Off-Electronic				Stock/Index Options and	Bond Options	Commodity	Foreign Exchange
						-			
Turnover (EUR m)	Electronic	Off-Electronic		Notional turnov	er (EUR m)	Options and	Bond Options and Futures	Commodity	Exchange
Turnover (EUR m) Trades	Electronic Order Book	Off-Electronic		Notional turnov Contracts trade		Options and Futures	Bond Options and Futures	Commodity Derivatives	Exchange Derivatives 7,469
	Electronic Order Book 21	Off-Electronic Order Book 0 3				Options and Futures 1,197	Bond Options and Futures	Commodity Derivatives 24	Exchange Derivatives 7,469

FINANCIAL FIGURES 2021

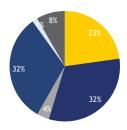
Revenues Costs EBITDA EBIT Net income



MAIN FINANCIAL RESULTS 12 10 8 EUR million 6 4 2 0 2014 2015 2019 2020 2021 2016 2017 2018 -2

■ Revenues ■ Costs ■ EBITDA

REVENUES BREAKDOWN

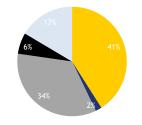


Listing (admissions and ongoing)

- ■Cash trading
- Derivatives trading
- ■Clearing
- Settlement
- Custody and banking
- Information products

IT servicesOther

COSTS BREAKDOWN



Personnel

∎IT

Other operating

Depreciation and amortisation

Footnotes:

Financial figures are in compliance with Hungarian GAAP.



Other

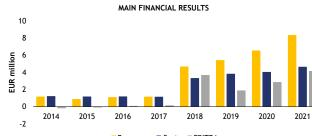
BULGARIAN STOCK EXCHANGE

Name	Bulgarian Stock Exchange		Joint-stock company For profit
Address	6 Tri ushi Str		Bulgarian Stock Exchange
Phone	00359 2 937 09 34	5	- J
Fax	00359 2 937 09 46	Sectors	Equity markets
Email	bse@bse-sofia.bg		
Website	www.bse-sofia.bg		Fixed income markets
Year established	1991		
Year of current legal status	1991		IT infrastructure and software Other
Country of incorporation	Bulgaria		
Country of markets managed	Bulgaria	Number of employees	50

TRADING FIGURES 2021

		EQUITY		SECURITISED	DERIVATIVES	ET	ſFs	UC	ITS
	Electronic	Off-Electronic	Reporting	Electronic	Off-Electronic	Electronic	Off-Electronic	Electronic	Off-Electronic
	Order Book	Order Book	Transactions	Order Book	Order Book	Order Book	Order Book	Order Book	Order Book
Turnover (EUR m)	298	0	0	0	0	3	0	12	0
Trades	78,294	0	0	8	0	1,092	0	494	0
Market capitalisation (EUR m)		15,738			-		-		9
Listings		440			0	2	22		5
	FIXED	NCOME					DERIVA	ATIVES	
						Stock/Index			Foreign
	Electronic	Off-Electronic				Stock/Index Options and	Bond Options	Commodity	Foreign Exchange
									-
Turnover (EUR m)	Electronic	Off-Electronic Order Book		Notional turnov		Options and	Bond Options	Commodity	Exchange
Trades	Electronic Order Book 87 405	Off-Electronic Order Book 0 0		Notional turnov Contracts trade		Options and Futures	Bond Options and Futures	Commodity Derivatives	Exchange
	Electronic Order Book 87 405	Off-Electronic Order Book 0				Options and Futures	Bond Options and Futures	Commodity Derivatives	Exchange

FINANCIAL FIGURES 2021



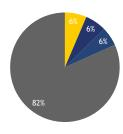
■Revenues ■Costs ■EBITDA

REVENUES BREAKDOWN

Main financial results (EUR m)

8.3 4.7 4.2 3.8

3.4

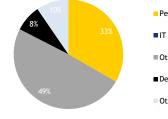


Listing (admissions and ongoing)

- Cash trading
- Derivatives trading
- Clearing
- Settlement
- Custody and banking
- Information products
- IT services

Other

COSTS BREAKDOWN




Personnel

- Other operating
- Depreciation and amortisation
- Other

Footnotes:

Revenues Costs EBITDA

EBIT Net income





CYPRUS STOCK EXCHANGE



Off-Electronic Off-Electronic Off-Electronic Electronic Reporting Electronic Off-Electronic Electronic Electronic Transactions Order Book Turnover (EUR m) 67 21.018 1,926 Trades 83 11 1 11 1 Market capitalisation (EUR m) 4,991 99 Listings 108 11 11 0 Stock/Index Foreign Electronic Off-Flectronic **Bond Options** Commodity Options and Exchange Order Book and Futures Derivatives Order Book Futures Derivatives Turnover (EUR m) Notional turnover (EUR m) 1 Trades 211 Contracts traded Listings 28

FINANCIAL FIGURES 2021

6

5

EUR million



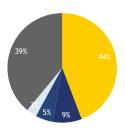


MAIN FINANCIAL RESULTS

4 3 2 1 0 2016 2014 2015 2017 2018 2019 2020 2021 -1 -7

■ Revenues ■ Costs ■ EBITDA

REVENUES BREAKDOWN

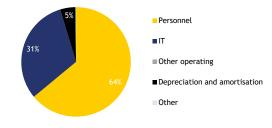


Listing (admissions and ongoing)

- Cash trading
- Derivatives trading
- Clearing
- Settlement
- Custody and banking
- Information products
- IT services

Other

COSTS BREAKDOWN



Footnotes:



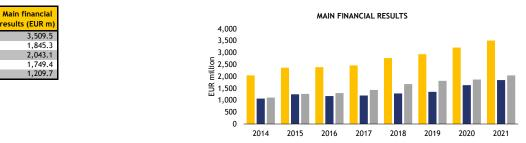
DEUTSCHE BÖRSE AG

Name	Deutsche Börse AG	Туре	Joint-stock company For profit
Address	Mergenthalerallee 61, 65760 Eschborn, Germany	Listing venue	Frankfurt Stock Exchange
Phone	+49-(0) 69-2 11-0	-	-
Fax	+49-(0) 69-2 11-1 20 05	Sectors	Equity markets
Email	info@deutsche-boerse.com		Derivatives markets
Website	www.deutsche-boerse.com		Fixed income markets
			CCPs
Year established	1585		CSDs
Year of current legal status	1992		IT infrastructure and software
			Other
Country of incorporation	Germany		
Country of markets managed	Germany, France, Singapore, United States	Number of employees	10,200

TRADING FIGURES 2021

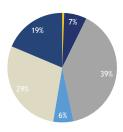
		EQUITY		SECURITISED	DERIVATIVES	ET	Fs	UC	ITS
	Electronic	Off-Electronic	Reporting	Electronic	Off-Electronic	Electronic	Off-Electronic	Electronic	Off-Electronic
	Order Book	Order Book	Transactions	Order Book	Order Book	Order Book	Order Book	Order Book	Order Book
Turnover (EUR m)	1,686,159	79,183	0	19,225	0	243,645	11,889	1,111	891
Trades	192,129,440	1,991,977	0	3,503,024	0	15,657,087	389,768	111,297	23,942
Market capitalisation (EUR m)		2,210,189			-	-		n/	'a
Listings		493		1,33	8,608	1,7	/03	2,5	66
	FIXED I	NCOME					DERIVA	TIVES	
	Electronic	Off-Electronic				Stock/Index	Bond Options	Commodity	Foreign
	Order Book	Order Book				Options and	and Futures	Derivatives	Exchange
	Urder Book	Order book				Futures	and Futures	Derivatives	Derivatives
Turnover (EUR m)	5,287	987		Notional turnov	er (EUR m)	34,037,454	91,894,297	529,706	57,650
Trades	298,236			Contracts trade	d	1,073,057,118	603,193,342	8,307,342	730,265
Listings	33,-	449							

FINANCIAL FIGURES 2021



■Revenues ■Costs ■EBITDA

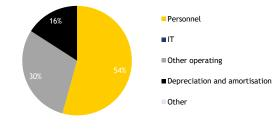
REVENUES BREAKDOWN



- Listing (admissions and ongoing)
- ■Cash trading
- Derivatives trading
- ■Clearing
- Settlement
- Custody and banking
- Information products
- IT services

∎Other





Footnotes:

Revenues Costs EBITDA EBIT

Net income



EURONEXT

Name	Euronext N.V.	Туре	Joint-stock company For profit
Address	Beursplein 5, 1012 JW, Amsterdam, NL	Listing venue	Euronext N.V.
Phone	0031 207214208		
Fax		Sectors	Equity markets
Email	saal@euronext.com		Derivatives markets
Website	www.euronext.com		
			CCPs
Year established	2014		CSDs
Year of current legal status	2014		IT infrastructure and software
			Other
Country of incorporation	The Netherlands		
Country of markets managed	Belgium, France, Netherlands, Portugal, United Kingdom, United States, Ireland, Sweden, Hong Kong, Norway	Number of employees	2,126

TRADING FIGURES 2021

	EQUITY		SECURITISED	DERIVATIVES	ET	Fs	UCI	TS
Electronic	Off-Electronic	Reporting	Electronic	Off-Electronic	Electronic	Off-Electronic	Electronic	Off-Electronic
rder Book	Order Book	Transactions	Order Book	Order Book	Order Book	Order Book	Order Book	Order Book
2,493,194	73,733	48	28,710	0	138,560	20,039	9,355	0
396,872,224	250,986	26	5,519,337	0	11,386,016	5,420	185,650	0
	6,475,616					-	-	
	1,995		n	′a	3,4	184	3,1	25
FIXED IN	NCOME					DERIVA	TIVES	
Electropic	Off Electropic				Stock/Index	Road Options	Commodity	Foreign
					Options and			Exchange
order book	Order book				Futures	and Futures	Derivatives	Derivatives
102,585	56,272		Notional turnov	er (EUR m)	4,024,818	//	298,057	11
2,291,786	15,429		Contracts trade	d	142,911,470	11	21,147,248	11
52.2	286							-
	rder Book 2,493,194 396,872,224 FIXED II Electronic rder Book 102,585 2,291,786	Electronic rder Book Off-Electronic Order Book 2,493,194 73,733 396,872,224 250,986 6,475,616 1,995 FIXED INCOME Off-Electronic Order Book Electronic rder Book Off-Electronic Order Book 102,585 56,272	Electronic rder Book Off-Electronic Order Book Reporting Transactions 2,493,194 73,733 48 396,872,224 250,986 26 6,475,616 1,995 FIXED INCOME Electronic rder Book Off-Electronic Order Book 102,585 56,272 2,291,786 15,429	Electronic Off-Electronic Reporting Transactions Order Book Order Book Transactions Order Book 2,493,194 73,733 48 28,710 396,872,224 250,986 26 5,519,337 6,475,616 1,995 n/	Clectronic rder Book Off-Electronic Order Book Reporting Transactions Electronic Order Book Off-Electronic Order Book 396,872,224 250,986 26 5,519,337 0 6,475,616 - - - 1,995 n/a - - FIXED INCOME Off-Electronic Order Book Off-Electronic Order Book Notional turnover (EUR m) 102,585 56,272 Notional turnover (EUR m) Contracts traded	Electronic rder Book Off-Electronic Order Book Reporting Transactions Electronic Order Book Off-Electronic Order Book Electronic Order Book 396,872,224 250,986 26 5,519,337 0 138,560 396,872,224 250,986 26 5,519,337 0 11,386,016 1,995 n/a 3,4 3,4 3,4 3,4 FixED INCOME Stock/Index Off-Electronic Order Book Notional turnover (EUR m) Stock/Index 4,024,818 Stock/Index 4,024,818 102,585 56,272 Notional turnover (EUR m) 4,024,818 4,024,818 4,024,818 4,024,818 4,024,818 4,024,818 4,024,818 4,024,818 4,024,818 4,024,818 4,024,818 4,024,818 4,024,818 5,011,470	Electronic rder Book Off-Electronic Order Book Reporting Order Book Electronic Order Book Off-Electronic Order Book Off-Electronic Off-Electronic Off-Electronic Off-Electronic Off-Electronic Off-Electronic DERIVA FIXED INCOME 0ff-Electronic Order Book Notional turnover (EUR m) Stock/Index Options and Futures Bond Options and Futures Bond Options and Futures Market Mitter 102,585 56,272 Notional turnover (EUR m) 4,024,818 // 2,291,786 15,429 Contracts traded 142,911,470 //	Electronic rder Book Off-Electronic Order Book Off-Ele

FINANCIAL FIGURES 2021



REVENUES BREAKDOWN

32%

Main financial results (EUR m)

1,298.7 593.6

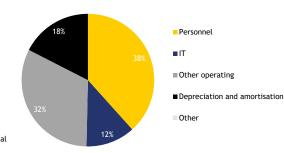
705.0 579.3 413.3

- Listing (admissions and ongoing)
- Cash trading
- Derivatives trading
- Clearing
- Settlement
- Custody and banking
- Information products
- IT services

rTSA revenues Other

■Net treasury income through CCP business total







14%

Revenues Costs

EBITDA EBIT Net Income



ICE FUTURES EUROPE

Name	ICE Futures Europe	Туре	Unlimited company For profit
Address Phone	4th Floor, Milton Gate, 60 Chiswell Street, London EC1Y 4SA 0207 429 7158	Listing venue	Intercontinental Exchange, Inc. on NYSE
Fax Email Website	0207 638 4964 laurence.turpin@ice.com www.theice.com	Sectors	Derivatives markets Other
Year established Year of current legal status	1980 2005		
Country of incorporation Country of markets managed	United Kingdom United Kingdom	Number of employees	201
	TRADING FIGURE	5 2021	

Off-Electronic Off-Electronic Off-Electronic Off-Electronic Electronic Reporting Electronic Electronic Electronic Transactions Order Book Turnover (EUR m) Trades 11 11 11 11 11 1 1 11 1 Market capitalisation (EUR m) // // Listings 11 11 11 11 Stock/Index Foreign Commodity Electronic Order Book Off-Flectronic Bond Options Options and Exchange Order Book Derivatives and Futures . <u>Futures</u> 4,179,820 Derivatives 333,850,160 Turnover (EUR m) Notional turnover (EUR m) 25,286,207 11 Trades // // 11 Contracts traded 68,717,322 478,095,688 545,487,840 Listings

FINANCIAL FIGURES 2021



REVENUES BREAKDOWN

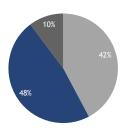
Main financial results (EUR m)

251.3

142.1 110.7

109.2

89.6

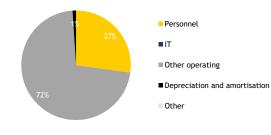


Listing (admissions and ongoing)

- ■Cash trading
- Derivatives trading
- ■Clearing
- Settlement
- Custody and banking
- Information products
- IT services

■ Other

COSTS BREAKDOWN



Footnotes:

Revenues Costs EBITDA

Net income

EBIT

Financial figures are in compliance with UK GAAP.



LUXEMBOURG STOCK EXCHANGE

Name	Luxembourg Stock Exchange	Туре	Joint-stock company For profit
Address	35A Boulevard Joseph II L-1840 Luxembourg	Listing venue	Not listed
Phone Fax	+352 47 79 36 270	Sectors	Equity markets
Email Website	pre@bourse.lu www.bourse.lu		Fixed income markets
Year established Year of current legal status	1927 1928		IT infrastructure and software
Country of incorporation Country of markets managed	Luxembourg Luxembourg	Number of employees	206

TRADING FIGURES 2021

	EQUITY		SECURITISED	DERIVATIVES	ET	TFs	UC	ITS
Electronic	Off-Electronic	Reporting	Electronic	Off-Electronic	Electronic	Off-Electronic	Electronic	Off-Electronic
Order Book	Order Book	Transactions	Order Book	Order Book	Order Book	Order Book	Order Book	Order Book
59	11	0	0	11	0	11	0	//
8,425	11	0	0	//	0	11	0	11
	54,034					-		-
	130)	8	35	3,5	501
FIXED I	NCOME					DERIV	ATIVES	
Electropic	Off-Electropic				Stock/Index	Bond Options	Commodity	Foreign
	-				Options and			Exchange
Order Book	Order book				Futures	and Futures	Derivatives	Derivatives
45	0				11	· //	11	11
1,752	0		Contracts trade	d	//	11	11	11
	Order Book 59 8,425 FIXED I Electronic Order Book 45 1,752	Electronic Order Book 59 // 8,425 // 54,034 130 FIXED INCOME Electronic Order Book 0ff-Electronic Order Book 45 0 1,752 0	Electronic Off-Electronic Order Book Order Book Transactions 59 // 0 8,425 // 0 FIXED INCOME Electronic Off-Electronic Order Book Off-Electronic Order Book 0 45 0	Electronic Order Book Off-Electronic Order Book Reporting Transactions Electronic Order Book 59 // 0 0 8,425 // 0 0 54,034 0 0 130 0 0 FIXED INCOME Off-Electronic Order Book Notional turnov 45 0 0 1,752 0 0	Electronic Order Book Off-Electronic Transactions Electronic Order Book Off-Electronic Order Book 59 // 0 0 // 8,425 // 0 0 // 54,034 - - - 130 0 0 // FIXED INCOME Off-Electronic Order Book Notional turnover (EUR m) Contracts traded	Electronic Order Book Off-Electronic Transactions Electronic Order Book Off-Electronic Order Book Electronic Order Book Off-Electronic Order Book Electronic Order Book Off-Electronic Order Book Electronic Order Book Off-Electronic Off Electronic Off Off-Electronic Off Electronic Off Off-Electronic Off Off-Electronic Off Off-Electronic Off Off-Electronic Off Off-Electronic Off-Electronic Order Book Stock/Index Options and Futures 45 0 Notional turnover (EUR m) Contracts traded // //	Electronic Order Book Off-Electronic Order Book Electronic Order Book Off-Electronic Order Book Off-Electronic O Off-Electronic O Off-Electronic O O // O // FIXED INCOME Intervention Off-Electronic Order Book O Stock/Index Options and Futures Bond Options and Futures Bond Options and Futures 45 0 Notional turnover (EUR m) // // //	Electronic Order Book Off-Electronic Transactions Electronic Order Book Off-Electronic Order Book Off-Electronic Order Book Off-Electronic Order Book Off-Electronic Order Book Electronic Order Book Off-Electronic Order Book Off-Electronic Order Book Off-Electronic Order Book Off-Electronic Order Book Off-Electronic Order Book Off-Electronic Off-Electronic Off-Electronic Order Book Off-Electronic Off-Electronic Off-Electronic Order Book Off-Electro

FINANCIAL FIGURES 2021



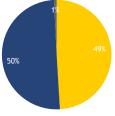
■ Revenues ■ Costs ■ EBITDA



Main financial

results (EUR m)

55.4 39.8 15.6 12.1 13.5

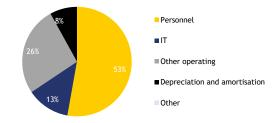


Listing (admissions and ongoing)

- Cash trading
- Derivatives trading
- ■Clearing
- Settlement
- Custody and banking
- Information products

IT services ■ Other

COSTS BREAKDOWN



Footnotes:

Revenues Costs EBITDA EBIT Net income

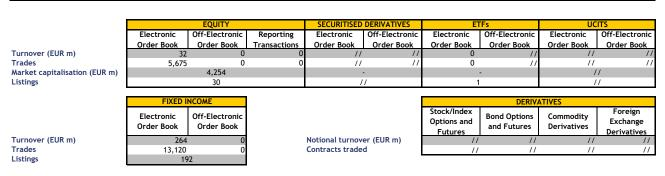
Financial figures are in compliance with Luxembourg GAAP.



MALTA STOCK EXCHANGE

Name	Malta Stock Exchange	Туре	Public sector entity For profit
Address	Garrison Chapel Castille Place Valetta VLT 1063	Listing venue	Not listed
Phone	+356 21244051		
Fax	+356 25696316	Sectors	Equity markets
Email	borza@borzamalta.com.mt		
Website	www.borzamalta.com.mt		Fixed income markets
Year established	1990		CSDs
Year of current legal status	2007		
Country of incorporation	Malta		
Country of markets managed	Malta	Number of employees	51

TRADING FIGURES 2021



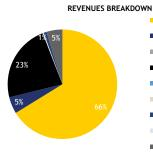
FINANCIAL FIGURES 2021





MAIN FINANCIAL RESULTS 8 7 6 EUR million 2 1 0 2014 2015 2016 2017 2018 2019 2020 2021

Revenues Costs EBITDA

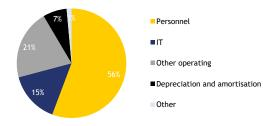


Listing (admissions and ongoing)

- ■Cash trading
- Derivatives trading
- ■Clearing
- Settlement
- Custody and banking
- Information products

IT services
 Other


COSTS BREAKDOWN



Footnotes:



NASDAQ NORDIC LTD



Turnover (EUR m) Trades

Listings



Contracts traded

Notional turnover (EUR m)





41,675

46,454 5,730

MAIN FINANCIAL RESULTS 450 400 350 300 300 250 200 150 100 50 0 2014 2015 2016 2017 2018 2019 2020 2021

1,403,897

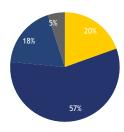
14,267,221

. Futures 863,9

58,178,309

Revenues Costs EBITDA

REVENUES BREAKDOWN



Listing (admissions and ongoing)

Cash trading

Order Book

20,92

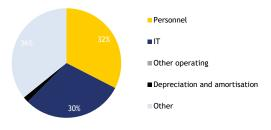
6,52

- Derivatives trading
- Clearing
- Settlement
- Custody and banking
- Information products

IT services

Other

COSTS BREAKDOWN





Derivatives

11

11

11

PRAGUE STOCK EXCHANGE

Name	Prague Stock Exchange	Туре	Joint-stock company For profit
Address	Rybná 14, 110 05, Prague 1, Czech Republic	Listing venue	Not listed
Phone	+420 221 832 821	C	E. M. Harden
Fax Email		Sectors	Equity markets Derivatives markets
Website	horacek@pse.cz; stembera@pse.cz www.pse.cz		Derivatives markets
Website	www.psc.cz		CCPs
Year established	1993		CSDs
Year of current legal status	1993		
Country of incorporation	Czech Republic		
Country of markets managed	Czech Republic	Number of employees	78

TRADING FIGURES 2021

		EQUITY		SECURITISED	DERIVATIVES	ET	ſFs	UC	ITS
	Electronic	Off-Electronic	Reporting	Electronic	Off-Electronic	Electronic	Off-Electronic	Electronic	Off-Electronic
	Order Book	Order Book	Transactions	Order Book	Order Book	Order Book	Order Book	Order Book	Order Book
Turnover (EUR m)	5,477	0	0	20	//	11	11	117	11
Trades	789,503	0	0	6,877	11	11	11	1,204	11
Market capitalisation (EUR m)		33,048					-	1,5	531
Listings		55		17	75		3	3	3
							-		-
	FIXED I	NCOME					DERIVA		-
						Stock/Index		TIVES	Foreign
	Electronic	Off-Electronic				Stock/Index Options and	Bond Options	TIVES Commodity	
						-		TIVES	Foreign
Turnover (EUR m)	Electronic	Off-Electronic Order Book		Notional turnovo		Options and	Bond Options	TIVES Commodity	Foreign Exchange
Trades	Electronic Order Book	Off-Electronic Order Book 0		Notional turnovo Contracts tradeo		Options and	Bond Options	TIVES Commodity	Foreign Exchange
	Electronic Order Book 302	Off-Electronic Order Book 0 0				Options and	Bond Options	TIVES Commodity	Foreign Exchange

FINANCIAL FIGURES 2021

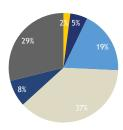
Revenues Costs EBITDA EBIT Net income





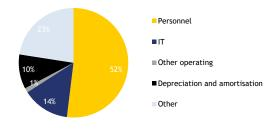
■Revenues ■Costs ■EBITDA

REVENUES BREAKDOWN



- Listing (admissions and ongoing)
- Cash trading
- Derivatives trading
- Clearing
- Settlement
- Custody and banking
- Information products
- IT services
- Other

COSTS BREAKDOWN





SIX SWISS EXCHANGE

Name	SIX Swiss Exchange	Туре	Joint-stock company
			For profit
Address	Pfingstweidstrasse, 110	Listing venue	Not listed
Phone	41583992111		
Fax	41584995455	Sectors	Equity markets
Email	statistics@six-group.com		Derivatives markets
Website	https://www.six-group.com/		Fixed income markets
			CCPs
Year established	1993		CSDs
Year of current legal status	2008		IT infrastructure and software
5			Other
Country of incorporation	Switzerland		
Country of markets managed	Switzerland	Number of employees	132

TRADING FIGURES 2021

		EQUITY		SECURITISED	DERIVATIVES	ET	Fs	UC	ITS
	Electronic	Off-Electronic	Reporting	Electronic	Off-Electronic	Electronic	Off-Electronic	Electronic	Off-Electronic
	Order Book	Order Book	Transactions	Order Book	Order Book	Order Book	Order Book	Order Book	Order Book
Turnover (EUR m)	780,565	22,787	105,182	12,685	5,948	43,958	29,428	7,734	1,483
Trades	55,584,272	6,073	30,444	764,732	13,305	1,722,103	5,553	470,310	2,272
Market capitalisation (EUR m)		2,043,339					-	n/	/a
Listings		232		41,	41,943 1		,476 4		3
	FIXED I	NCOME					DERIVA	TIVES	
						Stock/Index			Foreign
	Electronic	Off-Electronic				Stock/Index Options and	Bond Options	Commodity	Foreign Exchange
		Off-Electronic Order Book							•
Turnover (EUR m)	Electronic	Off-Electronic Order Book		Notional turnov		Options and	Bond Options	Commodity	Exchange
Trades	Electronic Order Book	Off-Electronic Order Book 37,899		Notional turnov Contracts trade		Options and Futures	Bond Options	Commodity	Exchange Derivatives
	Electronic Order Book 11,068 175,738	Off-Electronic Order Book 37,899				Options and Futures	Bond Options	Commodity	Exchange Derivatives

FINANCIAL FIGURES 2021

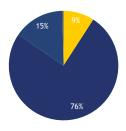




MAIN FINANCIAL RESULTS 250 200 EUR million 100 100 50 0 2014 2015 2016 2017 2018 2019 2020 2021

■ Revenues ■ Costs ■ EBITDA

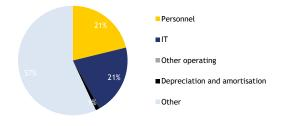
REVENUES BREAKDOWN



Listing (admissions and ongoing)

- ■Cash trading
- Derivatives trading
- ■Clearing
- Settlement
- Custody and banking
- Information products1
- IT services ■ Other

COSTS BREAKDOWN




Footnotes:

Financial figures are in compliance with IFRS 1 Index licensing activities are no more aggregated under "information products" in 2021.



VIENNA STOCK EXCHANGE





Listings

FINANCIAL FIGURES 2021

Notional Turnover (EUR m)

Contracts Traded





Order Book

261

12,499 10,134

Order Book

MAIN FINANCIAL RESULTS 70 60 EUR million 40 30 20 10 0 2021 2014 2015 2016 2017 2018 2019 2020

and Futures

11

Futures

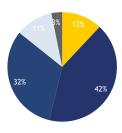
Derivatives

Derivatives

■ Revenues ■ Costs ■ EBITDA

Axis Title

REVENUES BREAKDOWN

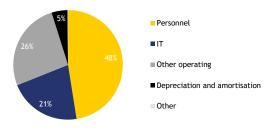


Listing (admissions and ongoing)

- Cash trading
- Derivatives trading
- Clearing
- Settlement
- Custody and banking
- Information products IT services

Other

COSTS BREAKDOWN



Footnotes:

Financial figures are in compliance with Local GAAP.



WARSAW STOCK EXCHANGE

Name	Warsaw Stock Exchange	Туре	Joint-stock company
			For profit
Address	Książeca 4, 00-498 Warszawa	Listing venue	Warsaw Stock Exchange
Phone	48226283232		
Fax	48226281754	Sectors	Equity markets
Email	<u>abm@abm.br</u>		Derivatives markets
Website	www.gpw.pl		Fixed income markets
			CCPs
Year established	1991		
Year of current legal status	1991		IT infrastructure and software
			Other
Country of incorporation	Poland		
Country of markets managed	Poland	Number of employees	475
	TD		

TRADING FIGURES 2021

	EQUITY			SECURITISED DERIVATIVES		ETFs		UCITS	
	Electronic	Off-Electronic	Reporting	Electronic	Off-Electronic	Electronic	Off-Electronic	Electronic	Off-Electronic
	Order Book	Order Book	Transactions	Order Book	Order Book	Order Book	Order Book	Order Book	Order Book
Turnover (EUR m)	69,966	4,434	0	681	0	145	0	10	0
Trades	37,176,728	2,505	0	424,405	0	103,987	0	4,912	0
Market capitalisation (EUR m)		174,282		, i i i i i i i i i i i i i i i i i i i	-		-	3	28
Listings		810		2,445		10		40	
	FIXED I	NCOME					DERIVA	ATIVES	
						Stock/Index			Foreign
	Electronic	Off-Electronic				Stock/Index Options and	Bond Options	Commodity	Foreign Exchange
						-			
Turnover (EUR m)	Electronic	Off-Electronic Order Book		Notional turnov	er (EUR m)	Options and	Bond Options and Futures	Commodity	Exchange
Turnover (EUR m) Trades	Electronic Order Book	Off-Electronic Order Book 37		Notional turnov Contracts trade		Options and Futures	Bond Options and Futures	Commodity	Exchange Derivatives
	Electronic Order Book 648	Off-Electronic Order Book 37 46				Options and Futures 57,195	Bond Options and Futures	Commodity	Exchange Derivatives 3,538

FINANCIAL FIGURES 2021

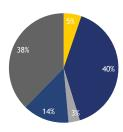
Revenues Costs EBITDA EBIT Net income



MAIN FINANCIAL RESULTS 100 80 EUR million 60 40 20 0 2014 2015 2016 2017 2018 2019 2020 2021

■ Revenues ■ Costs ■ EBITDA

REVENUES BREAKDOWN

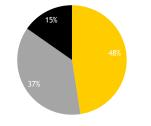


Listing (admissions and ongoing)

- ■Cash trading
- Derivatives trading
- ■Clearing
- Settlement
- Custody and banking
- IT services

■Other

COSTS BREAKDOWN



Personnel

- IT
- ■Other operating
- Depreciation and amortisation
- Other

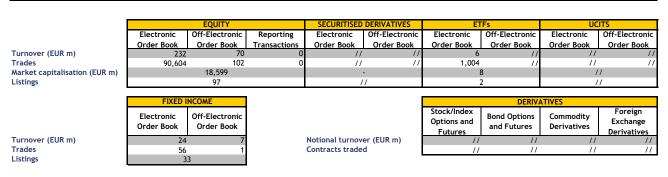
Footnotes:



ZAGREB STOCK EXCHANGE



TRADING FIGURES 2021



FINANCIAL FIGURES 2021





MAIN FINANCIAL RESULTS 4 3 EUR million 2 1 0 2014 2015 2016 2017 2018 2019 2020 2021 -1

■Revenues ■Costs ■EBITDA

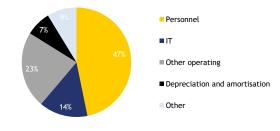
14% 52%

REVENUES BREAKDOWN Listing (admissions and ongoing)

- ■Cash trading
- Derivatives trading
- ■Clearing
- Settlement
- Custody and banking
- Information products
- IT services

■ Other

COSTS BREAKDOWN



Footnotes:



AFFILIATE MEMBER



TEL AVIV STOCK EXCHANGE

Phone 972-76-8160651 Fax 972-3-561498 Email nissan@tase.co.il Website www.tase.co.il Kear established 1953 1953 CCPs Country of incorporation Israel	Name	Tel Aviv Stock Exchange	Туре	Joint-stock company
Phone 972-76-8160/651 Fax 972-35661498 Sectors Equity markets Email nissan@tase.co.il Derivatives markets Website www.tase.co.il Fixed income markets Year established 1953 CSDs Year of current legal status 1953 IT infrastructure and software other Country of incorporation Israel				For profit
Fax 972-3-5661498 Sectors Equity markets Email nissan@tase.co.il Derivatives markets Website www.tase.co.il Fixed income markets Year established 1953 CCPs Year of current legal status 1953 T infrastructure and software other Country of incorporation Isrel Isrel	Address	2 Ahuzat Bayit st., Tel Aviv.	Listing venue	Tel Aviv Stock Exchange
Email nissan@tase.co.il Derivatives markets Website www.tase.co.il Fixed income markets Vear established 1953 CCPs Year of current legal status 1953 Tinfrastructure and software Other Other	Phone	972-76-8160651		
Website www.tase.co.il Fixed income markets Year established 1953 CCPs Year of current legal status 1953 IT infrastructure and software Other Country of incorporation Israel Israel	Fax	972-3-5661498	Sectors	Equity markets
Year established 1953 CCPs Year of current legal status 1953 IT infrastructure and software Country of incorporation Israel Other	Email	<u>nissan@tase.co.il</u>		Derivatives markets
Year established 1953 CSDs Year of current legal status 1953 IT infrastructure and software Country of incorporation Israel Other	Website	www.tase.co.il		Fixed income markets
Year of current legal status 1953 IT infrastructure and software Country of incorporation Israel				CCPs
Country of incorporation Israel	Year established	1953		CSDs
Country of incorporation Israel	Year of current legal status	1953		IT infrastructure and software
				Other
Country of markets managed Israel Number of employees 258	Country of incorporation	Israel		
	Country of markets managed	Israel	Number of employees	258
			ADING FIGURES 2021	

		EQUITY		SECURITISED	DERIVATIVES	ET	Fs	UC	ITS
	Electronic	Off-Electronic	Reporting	Electronic	Off-Electronic	Electronic	Off-Electronic	Electronic	Off-Electronic
	Order Book	Order Book	Transactions	Order Book	Order Book	Order Book	Order Book	Order Book	Order Book
Turnover (EUR m)	86,409	12,166	0		11	26,654	1,471	572	0
Trades	25,701,430	160,377	0	11	11	2,054,158	2,059	94,676	20
Market capitalisation (EUR m)		319,500					-	6	36
Listings		541		/	/	5	51	2	.6
	FIXED I	NCOME					DERIVA	ATIVES	
						Stock/Index			Foreign
	Electronic	Off-Electronic				Stock/Index Options and	Bond Options	Commodity	Foreign Exchange
		Off-Electronic Order Book				-			
Turnover (EUR m)	Electronic	Off-Electronic Order Book		Notional turnov		Options and	Bond Options	Commodity	Exchange
Turnover (EUR m) Trades	Electronic Order Book	Off-Electronic Order Book 38,775		Notional turnov Contracts trade		Options and	Bond Options	Commodity Derivatives	Exchange Derivatives
	Electronic Order Book 223,743	Off-Electronic Order Book 38,775 14,156				Options and	Bond Options	Commodity Derivatives //	Exchange Derivatives 99,033.3

FINANCIAL FIGURES 2021

 Main financial results (EUR m)
 84.6

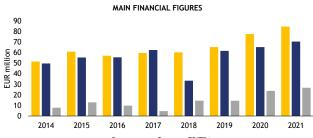
 70.4
 26.8

 14.2
 14.2

 11.9
 11.9

Revenues Costs EBITDA EBIT

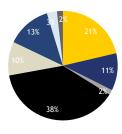
Net income



■Revenues ■Costs ■EBITDA

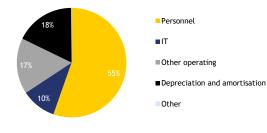
REVENUES BREAKDOWN

Listing (admissions and ongoing)



- Cash trading
- Derivatives trading
- Clearing
-
- Settlement
- Custody and banking
- Information products
 IT services
- Other

COSTS BREAKDOWN





NOTES ON METHODOLOGY

TRADING FIGURES

The trading statistics follow the FESE Statistics Methodology.

All trading figures (value and number of transactions) are single counted in order to ensure data comparability. • Electronic Order Book trades contain all transfers of ownership by way of trades automatically

executed through the Exchanges' electronic order book.

• Off-Electronic Order Book trades include all other transfers of ownership by way of trades executed away from the electronic order book and involving at least one member or intermediary of an Exchange.

• **Reporting trades** include trades reported through a Trade Reporting Facility when only one counterparty provides information on the trade and offers dissemination services at the request of the reporting trader.

• Market capitalisation is the total number of issued shares of the company (including their several classes) multiplied by the respective share price at a given time. The total is the sum of the total market capitalisation of each domestic company admitted to listing included in the Exchange.

The market capitalisation figures include:

- Shares of domestic companies;
- Shares of foreign companies which are exclusively listed on an exchange, i.e. the foreign company
- is not listed on any other exchange;
- Common and preferred shares;
- Shares without voting rights when available; and
- Investment or participation certificates when available.

The market capitalisation figures exclude:

- Collective investment funds;
- Rights, warrants, and convertible instruments;
- Options and futures;
- Foreign listed shares other than exclusively listed ones; and
- Companies whose only business goal is to hold shares of other listed companies.

• Turnover is the total number of shares traded multiplied by their respective prices.

• Notional turnover is an approximate measure of the value of the number of contracts traded expressed with reference to the underlying asset, enabling comparison between cash and derivatives trading and among different derivatives products. It is computed as the number of contracts traded multiplied by the assets underlying amount and value.

GENERAL INFORMATION AND FINANCIAL FIGURES

- The figures mentioned include subsidiaries
- EBIT: Earnings before interest and taxes
- EBITDA: Earnings before interest, taxes, depreciation and amortisation
- · ICT: Information and communication technologies

INFORMATION SOURCES

- Trading figures for 2021 are taken from the FESE Statistics Database.
- General information and financial figures for 2021 are provided by FESE members.

The Federation of European Securities Exchanges AISBL (FESE) shall not be liable for any errors or omissions nor for the use of the information contained in this document.

